

Inkjet Printing







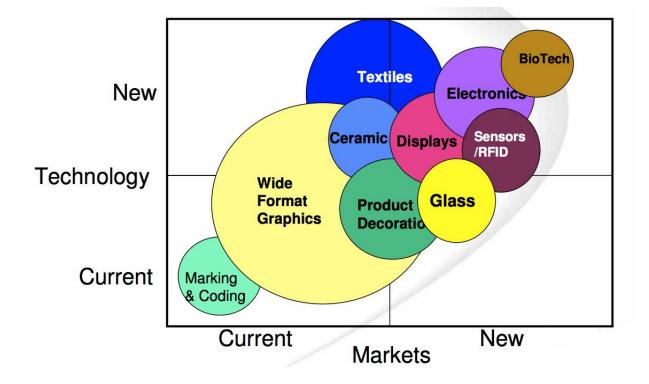
carmelo.demaria@centropiaggio.unipi.it

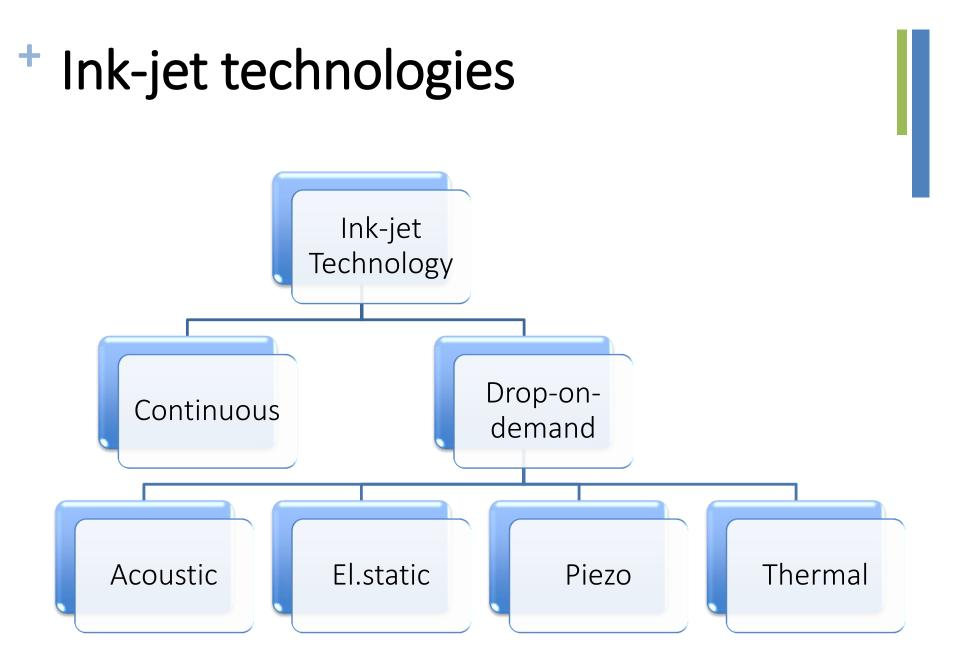
Ink-jet technology

 The ink-jet technology is a contact free dot matrix printing procedure. Ink is issued from a small aperture directly onto a specific position on a medium

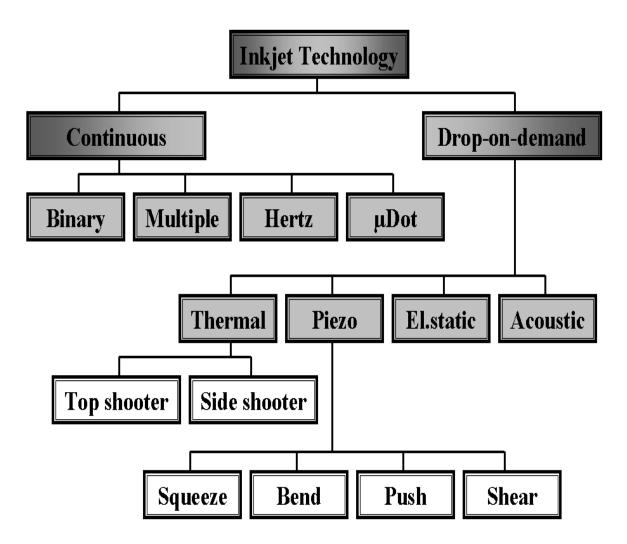


+ Ink-jet technology






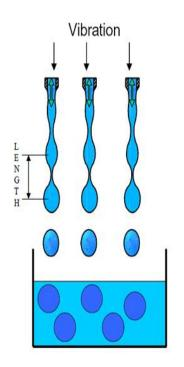
* Mechanisms of drop formation



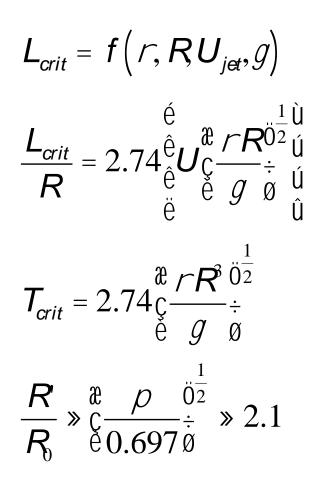
- Plateau-Rayleigh instability
 - A falling stream of fluid breaks up into smaller drops (the liquid is unstable)
 - When a jet is thin enough, the effect of gravity is negligible compared to surface energy
 - The jet changes its shape to reduce the total surface energy
 - Liquid flow sets the time.

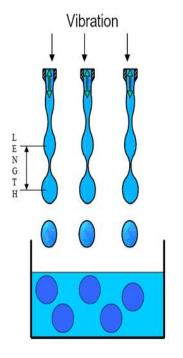


- Minimum of surface energy
- Varicose perturbation (unstable system)
- No constant radius of curvature
- Time and length scale
- Drop radius

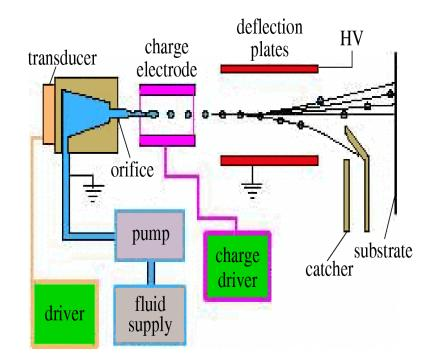


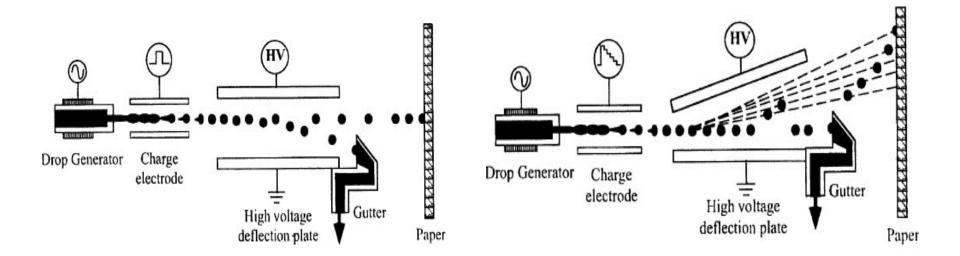
• Mathematical modelling





- Dedicated charging of droplets
- Recirculation by deflection in transversal electrical field






- Binary deflection
 - Uncharged droplets dispended on substrate
 - Charged droplets recirculate

- Multiple deflection
 - Uncharged droplets recirculated by gutter
 - Charged droplets deflected according to q/m ration
 - 2-dimensional writing of small areas with single nozzle

- Droplet delivery
 - Emission of cylindrical plug from orifice
 - Stimulated break-off (induced varicosity)
 - Charging by passing electric field (ring or tunnel)
 - Orifice diameter 50-80 um
 - Droplet size ≅ 120 um (volume 4fl 1pl)
 - Droplet frequencies in order of 100 kHz
 - Frequently satellite droplets formed

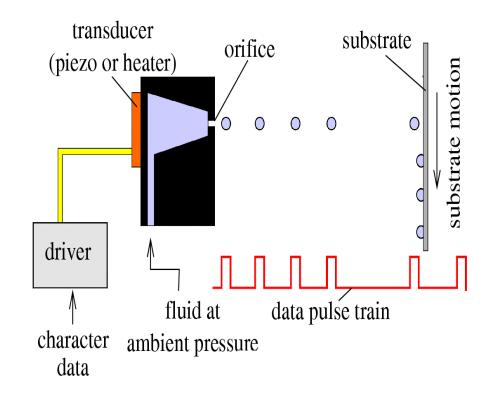


- Drawbacks
 - Complex recirculation
 - Deflection according to charge-to-mass ratio (limited accuracy)
 - Restriction to conducting ink formulas
 - Low quality
- Application
- Industrial small-character printing (SCP)
 - Zanasi
 - http://www.youtube.com/watch?v=BZfjcNDj4uY

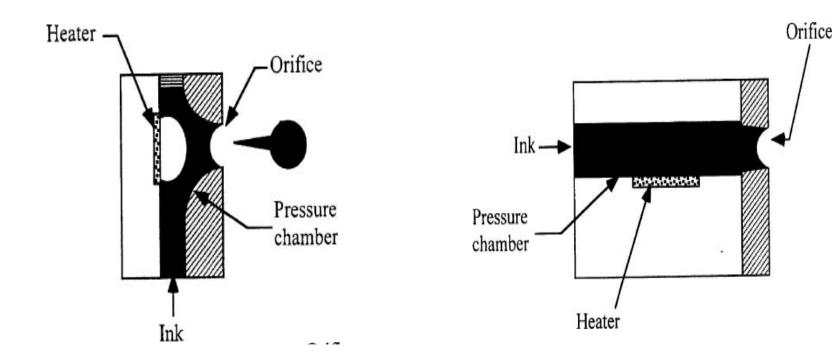
DROP ON DEMAND (DOD)

+ Drop On Demand (DoD)

- Mechanism of droplet formation:
 - <u>Thermal</u>
 - <u>– Piezo-electric</u>
 - Electrostatic
 - Acoustic



+ DoD – Thermal Ink-Jet (TIJ)

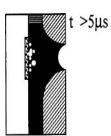


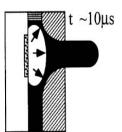
- Roof shooter
 - Heater above orifice (HP, Lexmark, Olivetti)

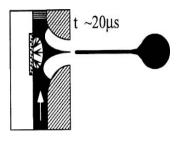
- Side shoother
 - Heater lateral to horifice (Canon and Xerox)

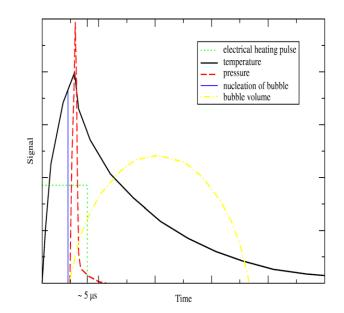
DoD – Thermal Ink-Jet (TIJ)


- Phase of droplet formation
- Heating
 - Overheated ink (over the spinodal limit, around 300°C for water)
 - At 300°C: nucleation of bubble
- Expansion
 - Ejection of ink
 - Parallel to bubble expansion
- Droplet formation
 - Collapsing vapour bubble
 - Retraction of bulk ink
 - Refilling of cavity (80-200 us, speed critical step)











DoD – Thermal Ink-Jet (TIJ)

- Example: nozzle of DJ 850C color printhead
- Roof shooter
- 6000 droplets a 32 pl per second (cycle time 170 us)
- Widht and height of ink channel on um range
- Critical produciton parameters
 - Dimensional stability
 - Precision
 - Uniformity of nozzles
- Drop performance
 - Frequency
 - Volume
 - Speed



+ DoD – Thermal Ink-Jet (TIJ)

• A case of study

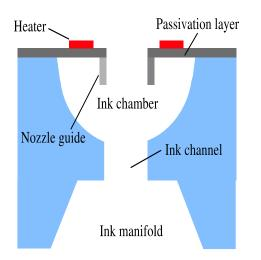
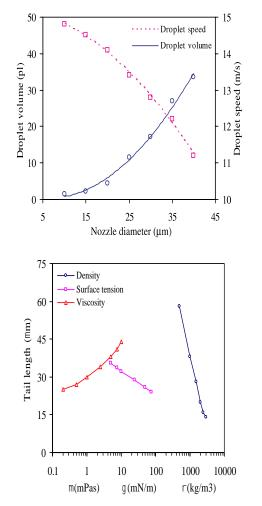
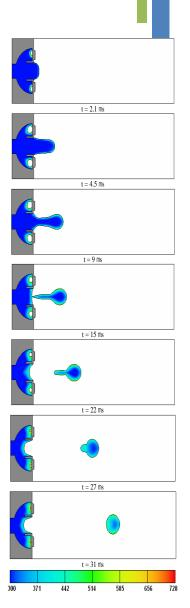


Figure 1. A cross-sectional view of the inkjet print head.

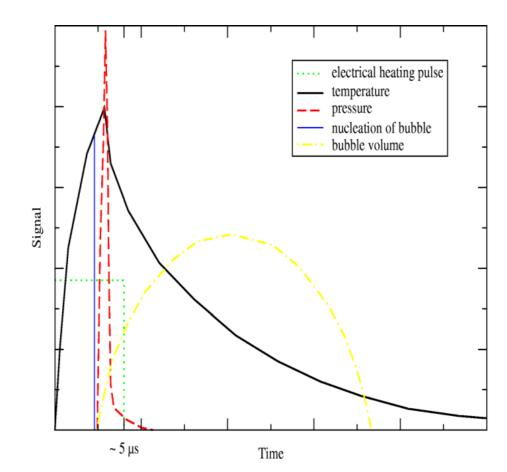




Droplet ejection performance of a monolithic thermal inkjet print head - 2007 J. Micromech. Microeng. 17 1420

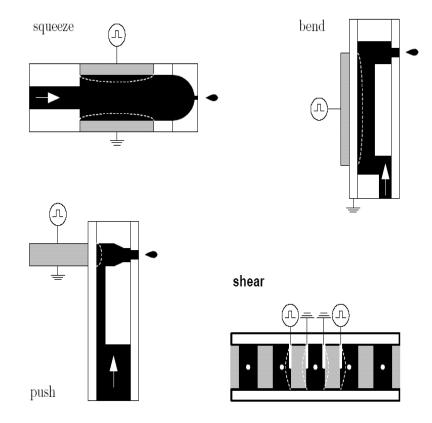
+ Exercise

• Estimate the penetration depth of the temperature into a drop during thermal inkjet printer.

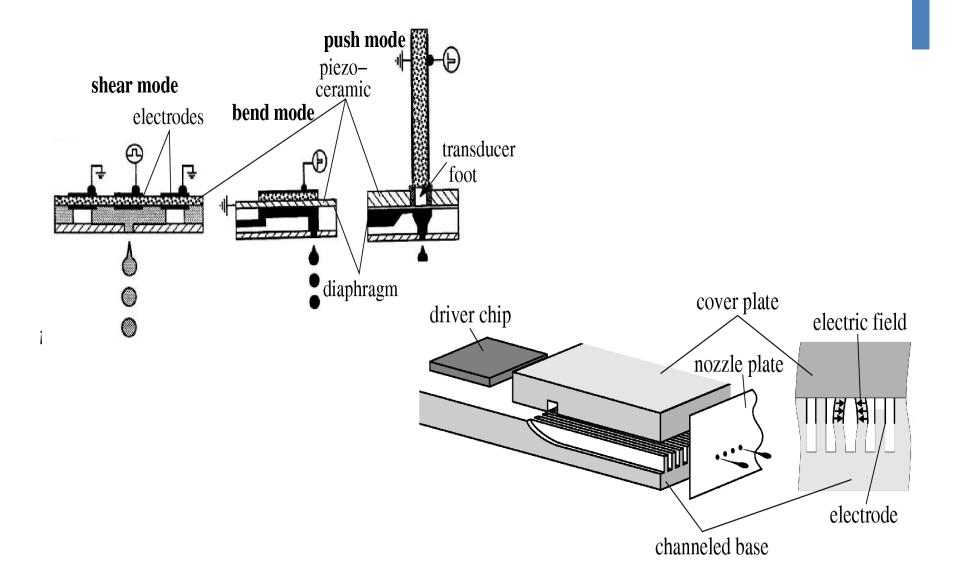


DoD – piezo-electric IJ

- Deformation of piezo-ceramics
- Change in volume
- Pressure wave propagates to nozzle
- Deflection of piezo-ceramics in submicrometric range
- Piezo-element has to be much larger than orifice
- Main problem: miniaturization



⁺ DoD – piezo-electric IJ

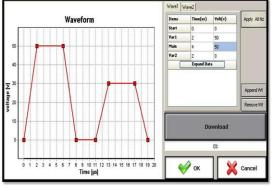


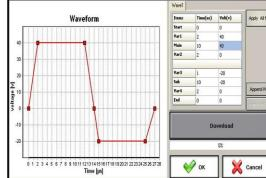
⁺ DoD – piezo-electric IJ

- OmniJet 100 samsung cartridges
- Signal waveform









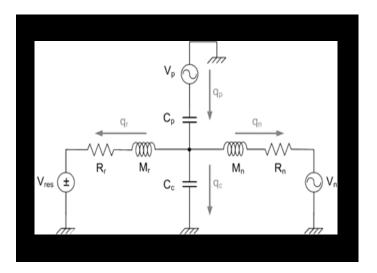


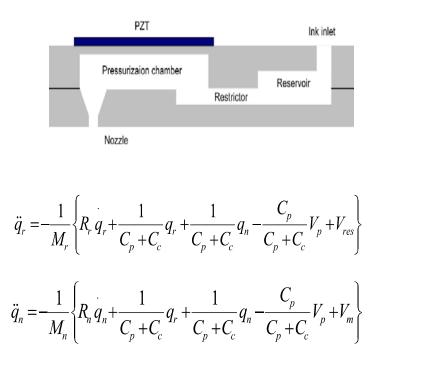


	SPECIFICATION
Number of Nozzles	16 nozzles
Nozzle Spacing	508 um (50 DPI, single row)
Driving voltage	< 100V
Jetting frequency	up to 30 kHz
Droplet volume	1, 5 & 30 pL (3 types)
Operating temp,	< 50 °C
Reservoir capacity	5 mL
Size (W×L×H)	39 mm × 16 mm × 56 mm

⁺ DoD – piezo-electric IJ

- Lumped model
- Electromechanic modelling (Maxwell Approach)






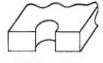
(1)

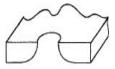
(2)

+ Nozzle design

- Geometry parameters of nozzle
 - Diameter
 - Depth
- Effect on droplets
 - Volume
 - Speed
 - Deflection angle
- Effect on ink supply (refilling)
 - Capillary forces
- Fabrication tolerances limit picture quality
- Fabrication of orifice plates
 - Laser-ablation in polyimide, especially for small nozzles (10 pl, 20 um)
 - Nickel-electroplating
 - Electro-discharge machining (EDM)
 - Micro-punching
 - Micro pressing







Electroplated Ni-nozzle

Cylindrical orifice (Tektronix, Sharp)

Convergent orifice (HP, Dataproducts)

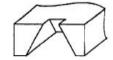


(Canon)

Tapered orifice

Tapered with cylindrical exit orifice (Seiko-Epson)

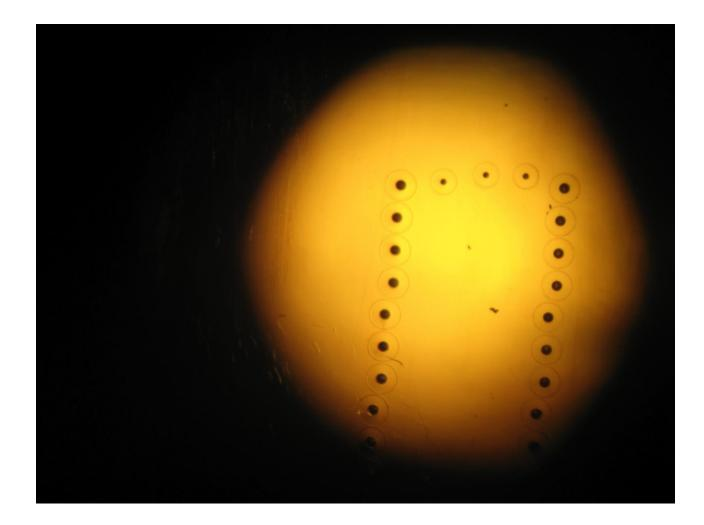




Triangle orifice (Xerox)

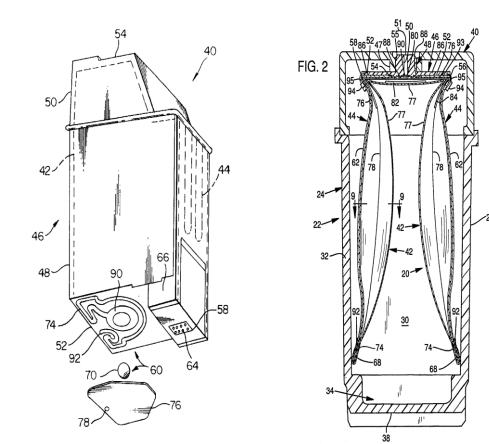
Square orifice (IBM)

Nozzle design



+ Cartridge Design

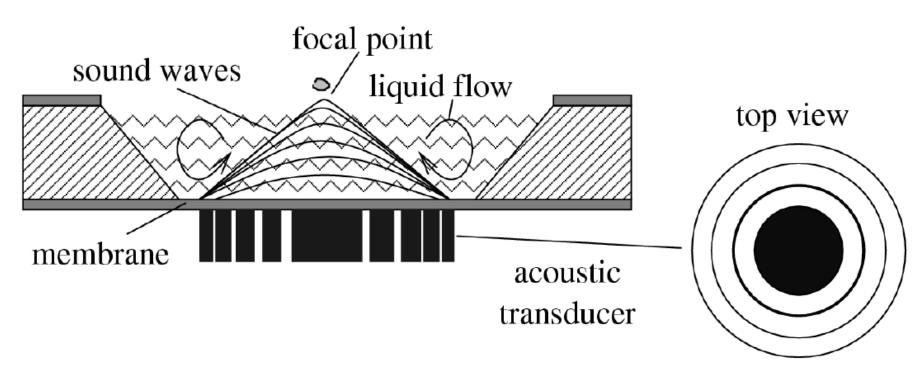
- HP cartridge
 - Bubble generator
 - Accumulator



OTHER TYPES

Ultrasonic droplet generation

- Acoustic transducer
- Constructive interference of waves
 - Similar to Fresnel lens



+ Valve jet

- Non-contact principle
 - Drop-on-demand
 - Often confused with impulse jet
- Working principle
 - Ink hold under pressure
 - Dynamic opening of valve
 - Micro-electromechanical
- Spraying of fine jet

+ Valve jet



Initial position	NC (Normally closed)
Shot size	From 3 nl
Viscosity range	0.5 – 10,000 mPas (thixotropic)
Accuracy	<pre>> 97 % (Dispensing tolerance < 3 %)</pre>
Frequency	Up to 280 shots/sec (Hz)
Fluid pressure	0.2 to 6 bar (up to 100 bar)
Operating medium	dry compressed air, oil-free, filtered (filter unit 40 μm)
Operating pressure	4 to 8 bar
Switching time	Starting at 2 ms
Electrical input	24 V, PLC compatible
Service life	> 100,000,000 cycles
Weight	270 g
Ambient temperature	-5 to +40 °C
Actuator	Electropneumatic
Construction	Robust industrial design, class II equipment, splashproof in accordance with IP 65